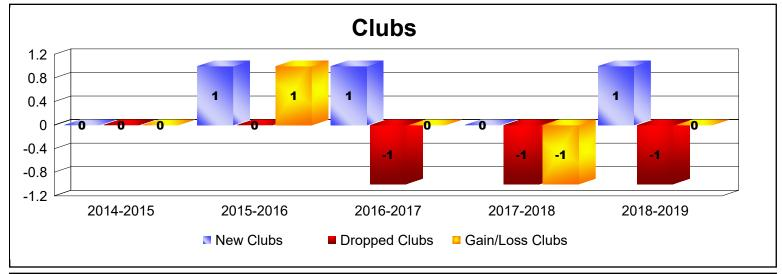
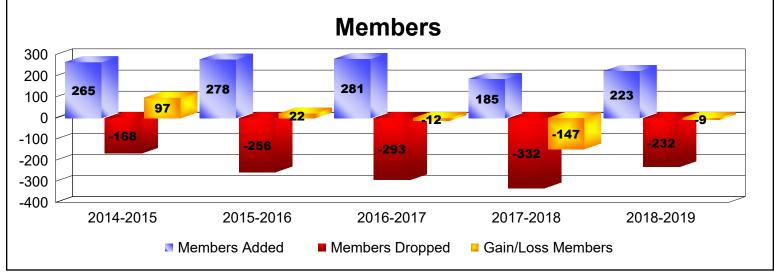
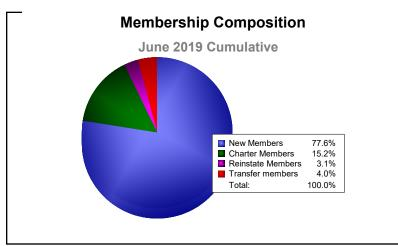
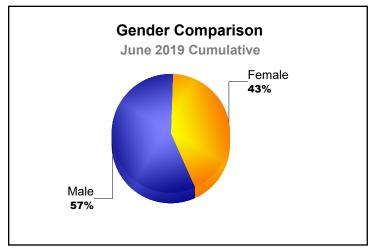
District 50 As of June 2019 Cumulative

Year	New Clubs	Dropped Clubs	Gain/ Loss Clubs	New Members	Charter Members	Reinstate Members	Transfer Members	Total Member Added	Total Members Dropped	Gain/ Loss Members
2014-2015	0	0	0	239	4	9	13	265	-168	97
2015-2016	1	0	1	212	47	11	8	278	-256	22
2016-2017	1	-1	0	214	35	27	5	281	-293	-12
2017-2018	0	-1	-1	150	2	17	16	185	-332	-147
2018-2019	1	-1	0	173	34	7	9	223	-232	-9
Average	1	-1	0	198	24	14	10	246	-256	-10





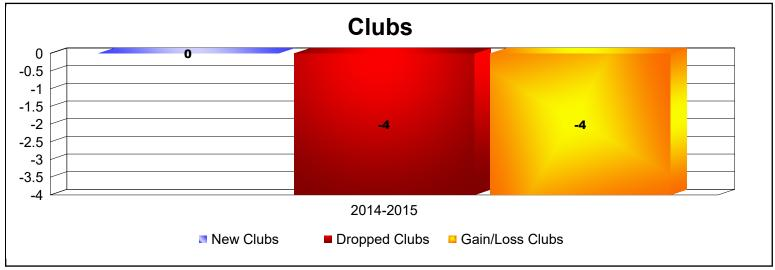


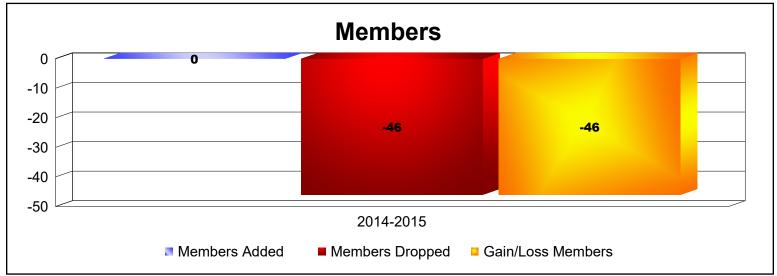


MBR0065 Page 1 of 2 10/23/2019 1:29:18PM

District 50 As of June 2019 Cumulative

Year	Clubs	Dropped Clubs	Gain/ Loss Clubs	New Members	Charter Members	Reinstate Members	Transfer Members	Total Member Added	Total Members Dropped	Gain/ Loss Members
2014-2015	0	-4	-4	0	0	0	0	0	-46	-46
Average	0	-4	-4	0	0	0	0	0	-46	-46









MBR0065 Page 2 of 2 10/23/2019 1:29:18PM